A non-standard monetary policy shock:

the ECB's 3-year LTROs and the shift in credit supply Matthieu Darracq-Paries and Roberto A. De Santis Non-Standard Monetary Policy Measures: ECB Workshop

Jagjit S. Chadha University of Kent and CIMF, Cambridge

Kent

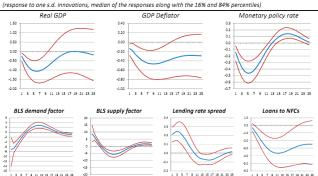
17th June 2013

# Outline of Arguments

- Impact of 3-year LTROs from December 2011 to February 2012
- On macroeconomy by interpreting Bank Lending Survey as an instrument of LTROs
- Panel VARs run using timing and sign restrictions
- Identify credit supply shifts from BLS
- GDP estimated to be 0.5-0.8% higher by mid-2013 and inflation estimated to be 0.15-0.25 higher in early 2014
- Lending rate responds quickly but quantity of lending response maximal in 2014

#### EZ ey Result

Fig. 4. Impact of credit supply shocks using sign restrictions



Notes: The VAR specification includes Real GDP growth, GDP deflator inflation, BLS demand factor, BLS supply factor, Lending rate to NFCs, 3-month OIS, and Loan growth to NFCs. The model is estimated over the 2003Q1-2011Q4 period. The credit supply shock is obtained using sign restrictions. The panel with 11 countries include: Austria, Belgium, Finland, France, Germany, Italy, Netherlands, Spain, Greece, Ireland and Portugal.

7 9 11 13 15 17 19 21 23 25

## **US Key Result**

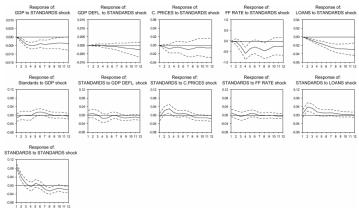


Fig. 2. Impulse Responses for Core VAR

Lown and Morgan (JMCB, 2006)

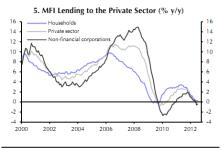
# Basic Background

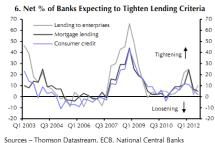
- Banks are maturity transformers and have insufficient liquidity/capital in the event of risk aversion
- Balance sheet operations expand the size and composition of the central bank balance sheet and reduce the duration of financial markets' bond holdings and increase liquidity
- Involve the issuance of short term debt-fiscal instruments (interest rate bearing reserves or T-Bills)
- Monetary-fiscal operations hedge liquidity risk but in the presence of significant sovereign risk
- Operations may involve some signalling about path of short rates i.e. *future* stance

#### Bank Lending Mechanism

- Liquidity preference strong e.g. broken inter-bank markets or stigma, so satiate demand for liquidity and lead to some substitution into less liquid assets
- Operations may offset some premia, e.g. boost collateral values, and so lead to higher lending
- · Lessen roll-over risk from bank lending
- May inject 'confidence' or 'demand' into the economy possibly by increasing fiscal multipliers
- No real connection made between LTROs (liquidity) or BLS credit standards question.

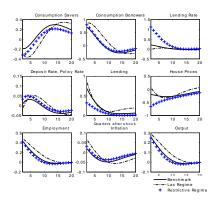
# MFI Lending and the BLS





- Little permanent impact from LTROs?
- Is the survey endogenous or exogenous?

## DSGE I: Lending and Standards

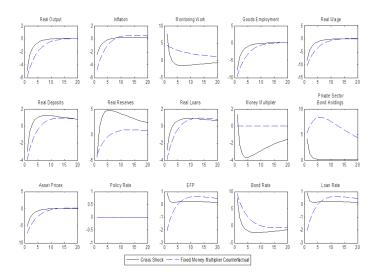


Impulse Response Analysis to a Loan to Value Shock.

"Consumption Dynamics, Housing Collateral and Macroprudential Policy", page

Chadha (Kent) Discussion 17th June 2013 8 / 10

#### DSGE II: Lending and Banks



• "Modelling the Money Multiplier", mimeo



#### Questions

- Responses look large: are we conflating endogenous and exogenous changes in lending standards?
- Why does output respond with a large elasticity so quickly when bank lending is laggardly?
- Do the proportional responses from lending and output match up e.g. given the size of loans to GDP,
- Is the strong heterogeneity in Euro-Area performance fully accounted for in the VAR?
- Fail to understand the secrecy over the BLS question about LTROs why not publish?
- More theory required linking bank liquidity preferences, impact on costs of funding and response of optimal leverage to such operations - otherwise we are probably conflating many factors here.
- Is this paper about LTROs at all?